CONTINENTAL GLASS SYSTEMS, INC. VDS 60 MIN. TEMP. RISE HI CURTAIN WALL LARGE MISSILE IMPACT (LMI)

GENERAL NOTES:

- THIS PRODUCT HAS BEEN DESIGNED AND TESTED TO COMPLY WITH THE REQUIREMENTS OF THE FLORIDA BUILDING CODE 2014 EDITION INCLUDING HIGH VELOCITY HURRICANE ZONE (HVHZ).
- WINDOWS RATED FOR LARGE MISSILE IMPACT. IMPACT SHUTTERS ARE NOT REQUIRED.
- THIS CURTAIN WALL IS APPROVED FOR AIR AND WATER INFILTRATION.
- ANCHORS SHALL BE AS LISTED, SPACED AS SHOWN ON DETAILS. ANCHORS EMBEDMENT TO BASE MATERIAL SHALL BE BEYOND WALL DRESSING OR STUCCO.
- ANCHORING OR LOADING CONDITIONS NOT SHOWN IN THESE DETAILS ARE NOT PART OF THIS APPROVAL.
- MATERIALS INCLUDING BUT NOT LIMITED TO STEEL/METAL SCREWS THAT COME INTO CONTACT WITH OTHER DISSIMILAR MATERIALS SHALL MEET THE REQUIREMENTS OF THE 5TH EDITION FLORIDA BUILDING CODE (2014) SECTION AS APPLICABLE.
- METAL STRUCTURES NOT BY CONTINENTAL GLASS SYSTEMS TO BE DESIGNED TO SUPPORT THE LOADS IMPOSED BY THIS GLAZING SYSTEM AND TO TRANSFER SUCH LOADS TO THE BUILDING MAIN STRUCTURE.
- ULTIMATE LOAD OBTAINED FROM ASCE 7-10, MULTIPLY BY 0.6 SHALL BE LESS THAN OR EQUAL TO MAX, DESIGN LOAD IN THIS DOCUMENT. THE DESIGN LOADS SHOWN IN THIS DOCUMENT ARE ALLOWABLE DESIGN LOADS.
- -TYPICAL ANCHORS: (SEE ELEVATIONS FOR SPACING)
- A) 3/8" DIA. HILTI KWIK HUS EZ (Fu = 120 KSI, Fy = 95 KSI)
- 2 1/2" MIN. EMBED DIRECTLY INTO CONCRETE

-SEALANTS:

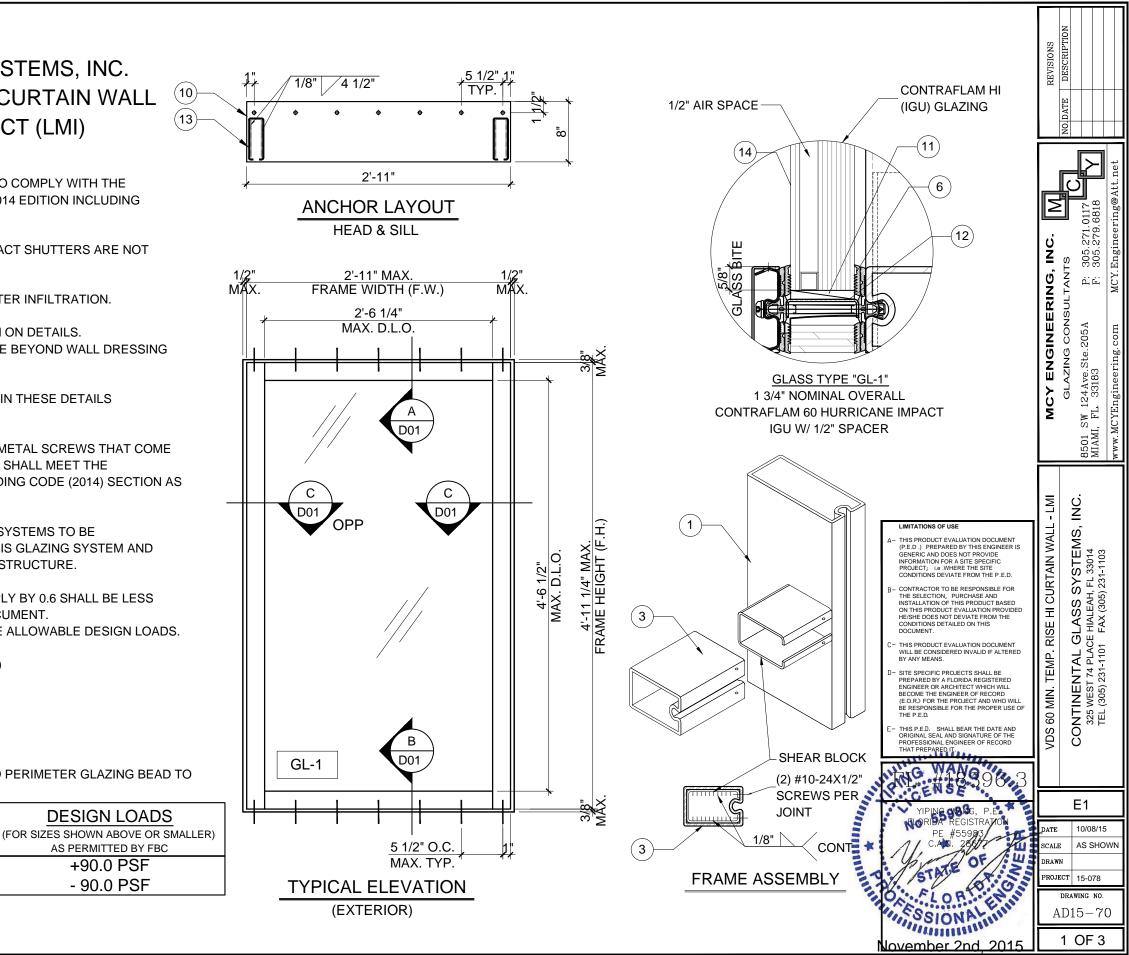
ALL FRAME CORNERS, JOINTS, MULLION SEAMS AND PERIMETER GLAZING BEAD TO FRAME SEALED WITH SILICON SEALANT.

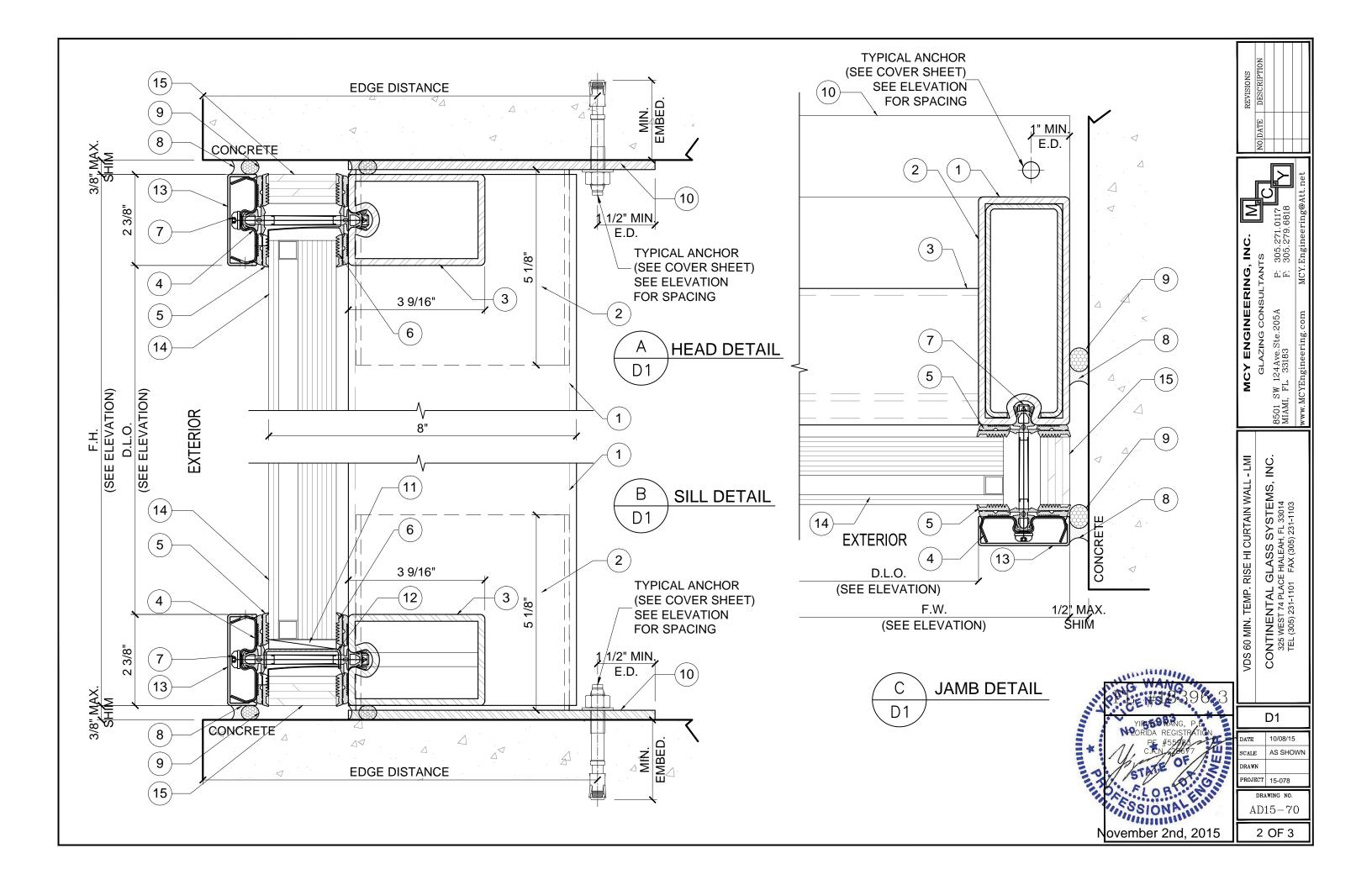
DESIGN LOADS

AS PERMITTED BY FBC

+90.0 PSF

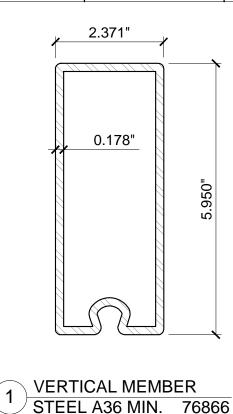
- 90.0 PSF

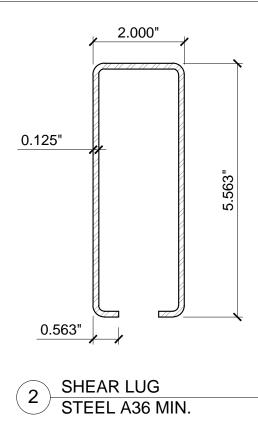


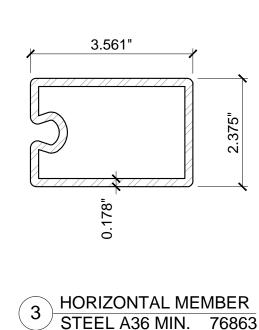


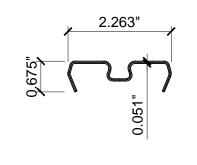
BILL OF MATERIALS

ITEM #	PROFILE	DESCRIPTION	MATERIAL	MANUFACTURER/REMARKS
1	76866	VERTICAL MEMBER	STEEL A36 MIN.	VETROTECH
2	-	SHEAR LUG FOR VERTICAL PROFILE	STEEL A36 MIN.	VETROTECH
3	76863	HORIZONTAL MEMBER	STEEL A36 MIN.	VETROTECH
4	933560	PRESSURE PLATE	STEEL A36 MIN.	VETROTECH
5	935460	WEATHER STRIPPING	EPDM	VETROTECH
6	935461	WEATHER STRIPPING WITH FIN	EPDM	VETROTECH
7	936816/936814	PRESSURE PLATE LOCKING SCREW	STEEL A36 MIN.	VETRDTECH
8	-	PERIMETER SEALANT	-	VETROTECH
9	-	BACKING RDD	FDAM	VETROTECH
10	-	1/4" STEEL FRAME ANCHOR PLATE	STEEL A36 MIN.	VETROTECH
11	_	GLASS SETTING BLOCKS	HARDWOOD, CALCIUM SILICATE, OR NEOPRENE	VETROTECH
12	_	WELD-IN SETTING BLOCK SHELF	STEEL A36 MIN.	VETROTECH
13	932364	HORIZONTAL COVER CAP	STEEL A36 MIN.	VETROTECH
14	-	CONTRAFILM HI (IGU) GLAZING	-	VETROTECH
15	-	HARDWOOD BLOCK	WOOD	VETROTECH









4 PRESSURE PLATE STEEL A36 MIN. 933560

